Student Satisfaction Survey Report on Overall Institution Performance (2021-2022)

IQAC, Sir Sayyed College of Arts, Commerce and Science, Aurangabad conducted online student's satisfaction survey on overall institutional performance for the academic year 2021-2022 From 01/05 /2022 to 01 /06 /2022. A total of 160 students actively Participated in this survey. Students positively responded to the survey. Majority of the students are satisfied with institution and activities conducted by institute. The Survey was analysed and report prepared. The analysis of the report is as follow.

		Response				
Sr. no.	Question	Α	В	С	D	
1	How much of the syllabus was covered in the class?	55.6%	27.5%	11.2%	-	
2	How well did the teachers prepare for the classes?	56.6%	42.5%	-	-	
3	How well were the teachers able to communicate?	68.8%	18.1%	11.3%	-	
4	The teacher's approach to teaching can best be described as	45 %	35.6%	15 %	•	
5	Fairness of the internal evaluation process by the teachers.	60.6%	31.3%	-	-	
6	Was your performance in assignments discussed with you?	54.4%	34.4%	-	-	
7	The institute takes active interest in promoting internship, student exchange, field visit opportunities for students.	60 %	20 %	13.7%	-	
8	The teaching and mentoring process in your institution facilitates you in cognitive, social and emotional growth.	27.5%	58.8 %	10.6%	-	
9	The institution provides multiple opportunities to learn and grow.	40.6%	48.1%	10 %	•	
10	Teachers inform you about your expected	51.2%	35 %	11.9%	-	



11	Your mentor does a necessary follow-up with an assigned task to you.	41.1%	36.3%	-	-
12	The teachers illustrate the concepts through examples and applications.	61.3%	30.6 %	-	-
13	The teachers identify your strengths and encourage you with providing right level of challenges.	59.4 %	28.7 %	8.8 %	-
14	Teachers are able to identify your weaknesses and help you to overcome them.	62.5%	27.5%	-	-
15	The institution makes effort to engage students in the monitoring, review and continuous quality improvement of the teaching learning process	38.8%	51.2 %	8.1%	-
16	The institute/ teachers use student centric methods, such as experiential learning, participative learning and problem solving methodologies for enhancing learning experiences	42.5%	43.1 %	-	-
17	Teachers encourage you to participate in extracurricular activities.	37.5%	52.5 %	9.4 %	-
18	Efforts are made by the institute/ teachers to inculcate soft skills, life skills and employability skills to make you ready for the world of work.	46.9 %	40.6 %	9.4 %	-
19	What percentage of teachers use ICT tools such as LCD projector, Multimedia, etc. while teaching.	30 %	41.9%	12.5 %	7.5%
20	The overall quality of teaching-learning process in your institute is very good.	44.4%	45 %	8.8 %	-

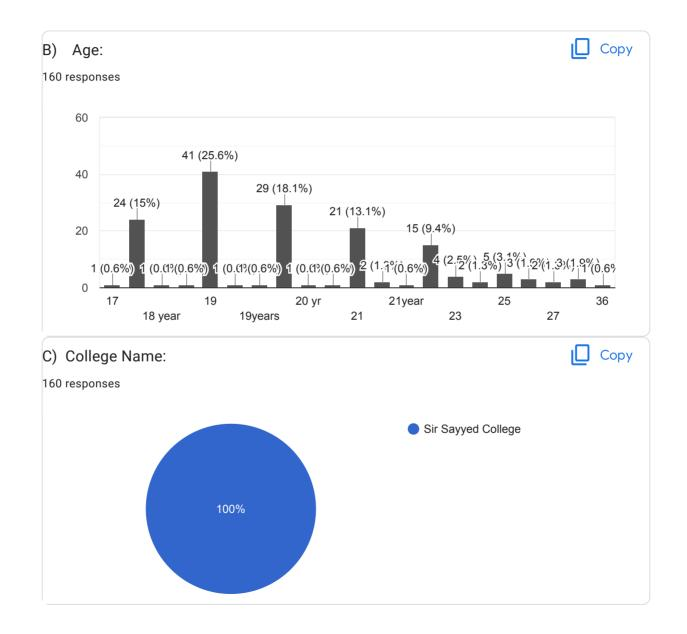
Student Satisfaction Survey link :- https://forms.gle/ozj1076qoEa19jAv8

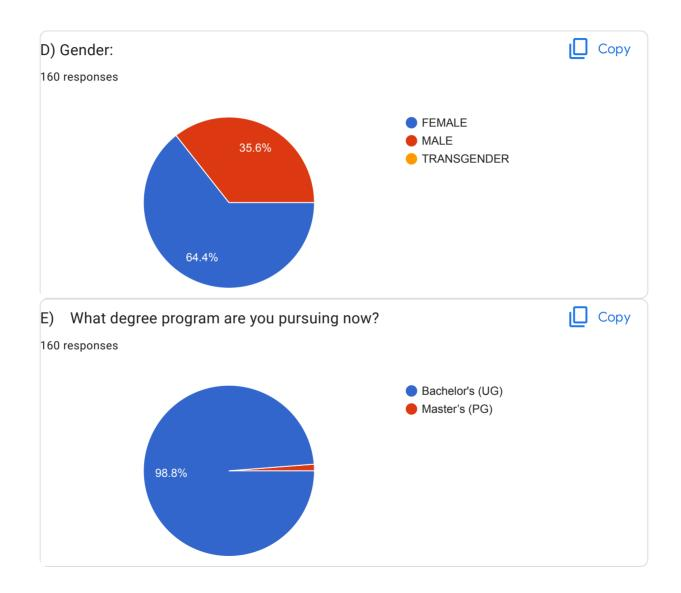
IQAC, Coordinator IQAC Coordinator Sir Sayyed College of Arts, Commerce & Science Aurangabad (M.S.)

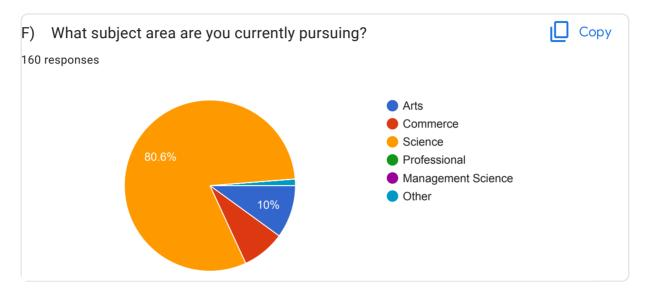
Principal Principal Sir Sayyed College of Arts, Commerce & Science Aurangabed (M.S.)



Sir Sayyed College of Arts, Commerce & Science, Student-Satisfaction Survey (SSS) 2021-2022







Criterion II – Teaching–Learning and Evaluation Student Satisfaction Survey on Teaching Learning Process

